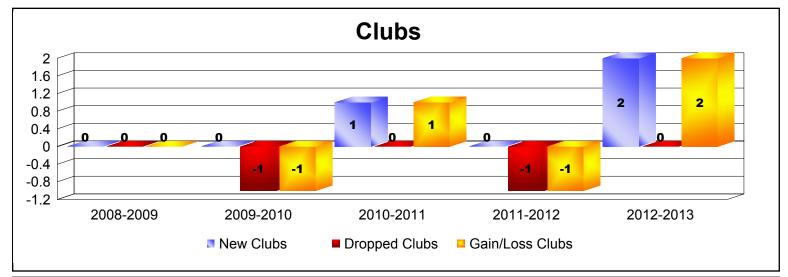
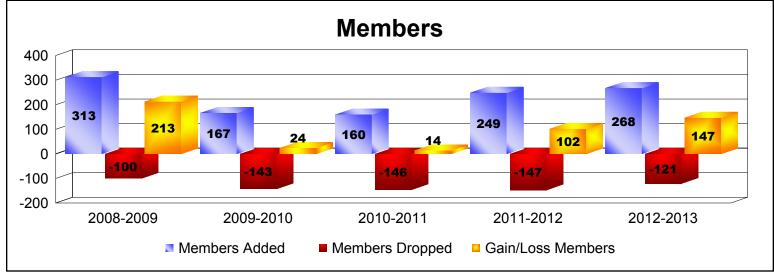
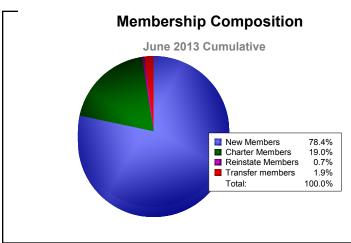
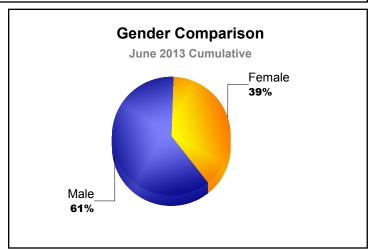
District LD 4 As of June 2013 Cumulative

Year	New Clubs	Dropped Clubs	Gain/ Loss Clubs	New Members	Charter Members	Reinstate Members	Transfer Members	Total Member Added	Total Members Dropped	Gain/ Loss Members
2008-2009	0	0	0	306	0	4	3	313	-100	213
2009-2010	0	-1	-1	151	0	4	12	167	-143	24
2010-2011	1	0	1	130	20	6	4	160	-146	14
2011-2012	0	-1	-1	242	0	0	7	249	-147	102
2012-2013	2	0	2	210	51	2	5	268	-121	147
Average	1	0	0	208	14	3	6	231	-131	100









MBR0065 Page 1 of 1 9/12/2013 11:21:52AM